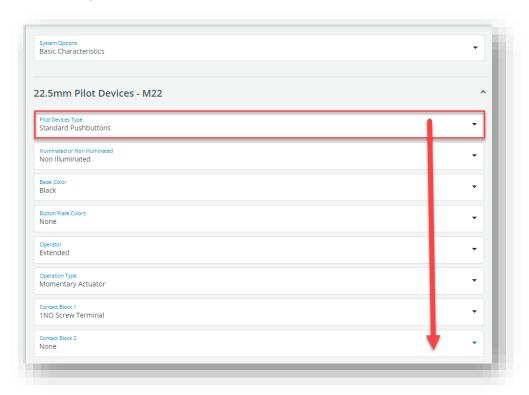
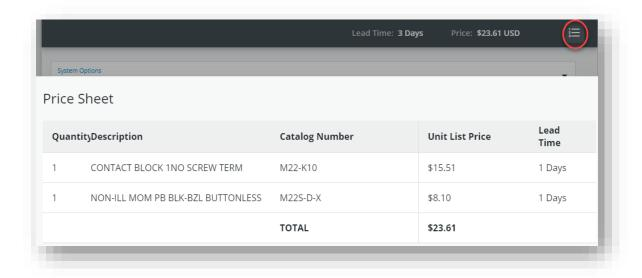


Configure 22.5mm Pilot Devices – M22

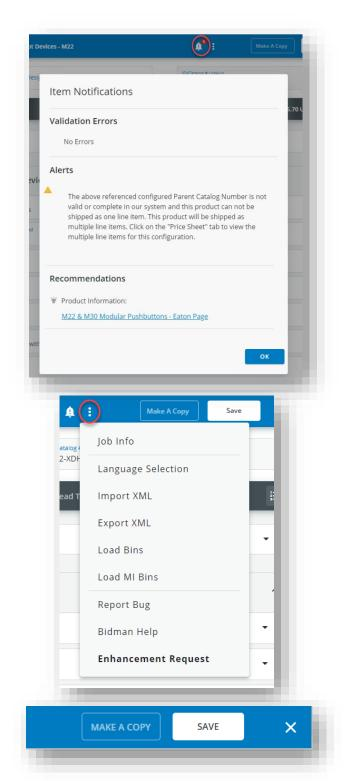
The 22.5mm Pilot Devices takeoff has been redesigned for ease of use. Start with **Pilot Device Type** and work each field from Top to bottom.



Pricing appears at the top of the configuration. A pop up with more information, including catalog number is available by clicking the **numbered list** icon.







When you click **Bell icon** or when you save your configuration, the system will check for Validation Errors and Alerts and will display the Technical Data Sheet for Contactors and Starters.

The Overflow menu icon (three dots) has useful but less frequently used functions that may vary based on your role.

On the top left, you can also **Make a Copy** and **Save** your item to a list of jobs in Bid Manager. The Make a copy button allows you to save multiple line items to your bill of material with different designations. It is similar to the former **Save As** button.